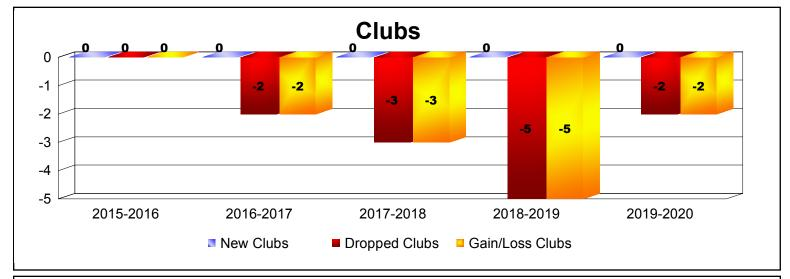
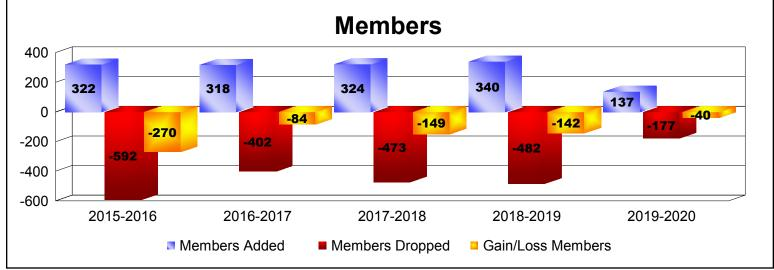
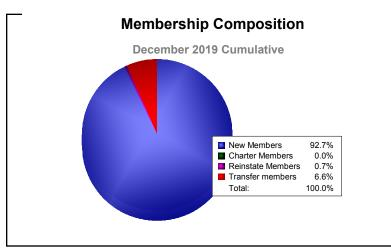
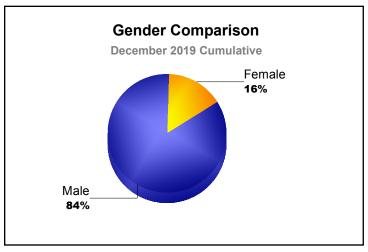
District 330 B As of December 2019 Cumulative

Year	New Clubs	Dropped Clubs	Gain/ Loss Clubs	New Members	Charter Members	Reinstate Members	Transfer Members	Total Member Added	Total Members Dropped	Gain/ Loss Members
2015-2016	0	0	0	308	0	6	8	322	-592	-270
2016-2017	0	-2	-2	305	0	8	5	318	-402	-84
2017-2018	0	-3	-3	308	0	5	11	324	-473	-149
2018-2019	0	-5	-5	321	0	12	7	340	-482	-142
2019-2020	0	-2	-2	127	0	1	9	137	-177	-40
Average	0	-2	-2	274	0	6	8	288	-425	-137









MBR0065 Page 1 of 1 1/6/2020 4:33:20AM